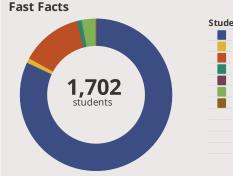
Cary-Grove Community High School



Student Characteristics

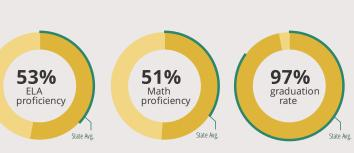
White	82%
Black	1%
Hispanic	13%
Asian	1%
American Indian	0%
Two or More Races	3%
Pacific Islander	0%
Low Income	19%
English Learners	2%
With Disabilities	15%
Homeless	1%



Principal: Neil Lesinski

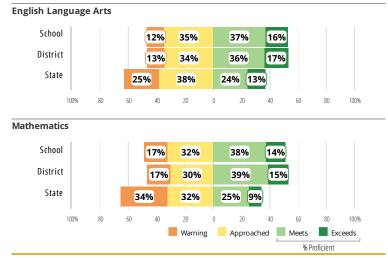


For more information, visit IllinoisReportCard.com




Academic Success

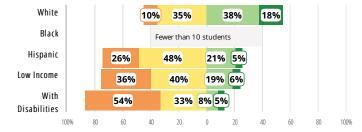
High school students take the SAT in Math and English Language Arts. The display shows SAT ELA & Math results in four performance levels.



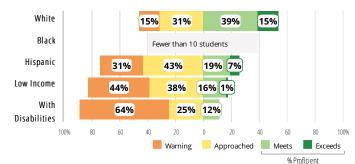
Success by Student Group

This display shows SAT ELA & Math performance levels for each student group. No data is shown for groups with fewer than 10 students.

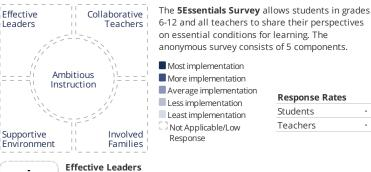




Mathematics



School Environment



Do principals and teachers implement a shared vision for success?

Collaborative Teachers

Do teachers collaborate to promote professional growth?

_ Ambitious Instruction

Are the classes challenging and engaging?

_____ Supportive Environment

Is the school safe, demanding, and supportive?

_ Involved Families

Does the entire staff build strong external relationships?

College Readiness

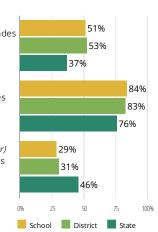
Early College Coursework

Students taking early college coursework in grades 10, 11, and 12

Postsecondary Enrollment

Students who enroll at colleges and universities

Community College Remediation (lower is better) Students enrolled in Illinois community colleges who require remedial coursework



Cary-Grove Community High School

School Highlights

Academic Courses

CHSD 155 offers 20 AP and 2 dual credit courses, 4 languages and many electives, including nationally recognized programs Project Lead the Way and Virtual Enterprises International. For more information regarding course offerings, please consult your student's counselor and visit this link: http://ww2.d155.org

Physical Education, Heath and Wellness

CHSD 155 offers daily physical education and related courses such as Health. Each course emphasizes wellness with a variety of activities and associated fitness testing. For additional information, please consult your student's counselor and visit this link: http://ww2.d155.org

Other Programs and Activities

CHSD 155 offers band, choir and theatre, as well as over 20 other extracurricular programs for student participation. For more information, please visit this link: http://ww2.d155.org/cg/actdirectory

School Awards

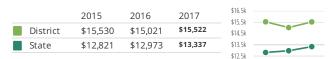
CHSD 155 schools have been recognized by organizations such as the College Board, Newsweek and World Report for academic excellence. In athletics and extracurriculars each of the schools have earned state titles or similar recognition. Majority of teachers have earned Master's Degrees (or beyond). Numerous teachers have achieved Nat. Board Cert.

District Finance

Instructional Spending per Pupil includes only the activities directly dealing with the teaching of students or the interaction between teachers and students.



Operational Spending per Pupil includes all costs for overall operations in this school's district, including Instructional Spending, but excluding summer school, adult education, capital expenditures, and long-term debt payments.



Educator Measures

This school has had **2 principal(s)** over the past 6 years. In the last three years, an average of **94% of teachers** return to this school each year.

Career Development Courses and Programs

CHSD 155 offers articulated credit opportunities with McHenry County College in the area of Career Development. Business, Industrial Tech, and Family and Consumer Sciences courses may qualify. For more information, please consult your student's counselor and visit this link: http://ww2.d155.org

Athletics

As member schools of IHSA and Fox Valley Conference, CHSD 155 offers many athletic opportunities for our students: 10 boys' programs, 11 girls' programs. For more information, please visit this link: http://ww2.d155.org/cg/AthDirectory

School Personnel Resources

Department Chair, General Administrator or General Supervi, Librarian/Media Specialist, Paraprofessional, School Guidance Counselor, School Nurse, School Psychologist, School Social Worker, Special Education Teacher, Student Dean, Technology Specialist

Facilities

Student Attendance and Mobility

Attendance Rate

Rate at which students are present at school, not including excused or unexcused absences

Chronic Absenteeism

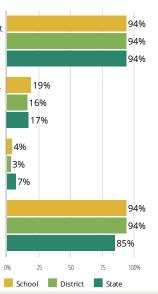
Percentage of students who miss 10% or more of school days per year either with or without a valid excuse

Student Mobility

Percentage of students who transfer in or out of the school during the school year, not including graduates

Teacher Retention

Percentage of full time teachers who return to the same school year to year



FOR MORE INFORMATION

Visit <u>IllinoisReportCard.com</u> to see additional details about each item of information for this school. There you will find charts spanning multiple years, detailed explanations, resources, more of the school's programs and activities, and powerful tools that let you dig deeper into data.

Most of this data has been collected by ISBE from school districts through data systems. Some information, such as the School Highlights, is entered directly by principals and can be updated throughout the year.